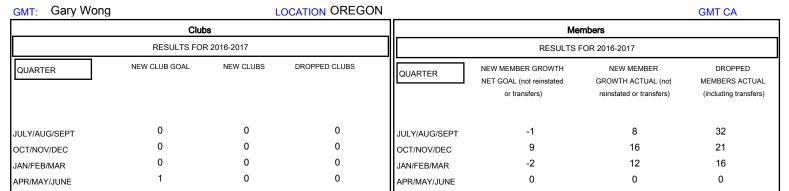
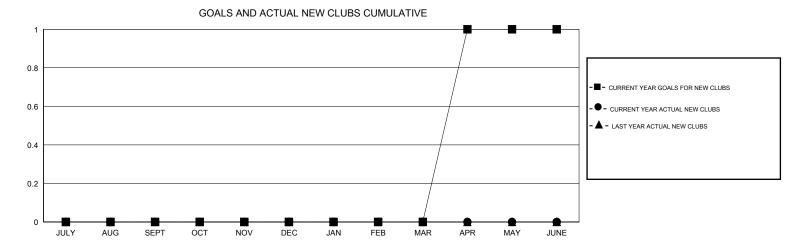


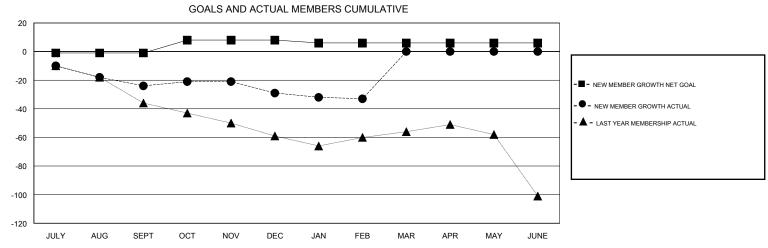
MONTHLY MEMBERSHIP PROGRESS REPORT

District 36 E

Results as of: 2/28/2017







DROPPED CLUBS: 0 DROPPED MEMBERS		17 CLUBS OF 36 ADDED 1 OR MORE NEW MEMBERS	GENDER DISTRIBU MALE FEMALE	UTION 544 (65.07%) 292 (34.93%)	
DECEASED	6	CLICK HERE FOR CUMULATIVE MEMBERSHIP DATA	TOTAL FAMILY UNIT MEMBERS		249
CLUB CANCELLED OTHER	0 63		FAMILY MEMBERS PAYING HALF 1		128
TOTAL	69		5020		